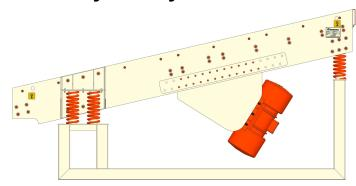



Vibratory Grizzly Feeder 1000x4000





Salient Features

- Large Stroke High Agitation Motion Results In A High Capacity Feeder With Superior Grizzly Separation
- Long Life Vibro Motor
- **Exposed Areas Are Covered With Replaceable** Wear Liners
- Quick And Easy Replaceable Grizzly Bar

Technical Detail

- Model Name: VGF 1040
- Feed Opening (Width mm x Breath mm): 1000 X 4000
- Maximum Feed Size (mm): 500
- Type of Vibrator: Linear Dual Electrical **Vibratory Motors**
- Capacity (TPH): 150*
- Required Power (KW / HP): 7.4 (3.7 x 2) / 10 (5 x 2)







Note:

Mentioned Sizes Are Standard Sizes, User Required Customized Size Can Be Made Based On Requirement.

The Capacity Indicated Is Maximum Feeding Capacity Based On Continuous Regulated Fresh Feed Of Clean,

Normal Hardness With A Bulk Density Of 1.6 Ton/M3. Capacities May Vary +/- 25% Depending Upon Type Of Material, Moisture Content, Plasticity, Gradation And General Flow-ability Of The Material. Capacities Reduced Considerably When Handling Coarse Or Sticky Material.

Capacity Can Be Altered By Throw And / Or Speed.

Vibratory Grizzly Feeder Are Equiped Twin Vibratory Motor.

The Detail Including Display, Construction, Technical Information, Etc. Are For Information Only And Subject To Change Without Prior Notice.

Scope Of Supply May Differ From The Display Presented Here And It Is Fully As Per The Commercial Offer.

MAXWELL CRUSHTECH

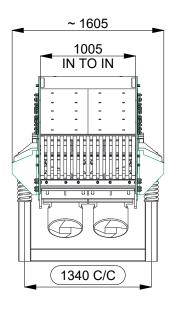
Unit-1: Block No.:188, Opp. Futura Engineering, Isand Road, At: Chhtral, Tal.: Kalol, Dist.: Gandhinagar, Gujarat-382729, INDIA. Unit-2: 26, At.: Bibipura, Opp. Giriraj Petrolium, Tal.: Bayad, Dist.: Aravalli, Gujarat-383325, INDIA. Mobile: +91-99251 25175, +91-99252 45504

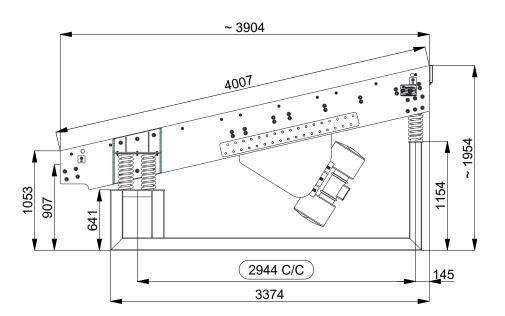
E-mail: maxwelldapatel@gmail.com , dapatel@maxwellcrushtech.com




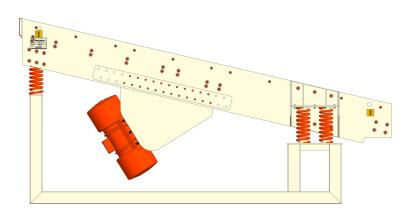
1-VGF1040-00-002 VIBRATORY GRIZZLY FEEDER 1000X4000

General Arrangement Drawing









Note:- All Dimensions are in MM

TECHNICAL DATA	
Model Name	VGF 1040
Feed Opening (mm x mm)	1000 x 4000
Maximum Feed Size (mm)	500
Required Power (KW / HP)	7.4 (3.7 x 2) / 10 (5 x 2)

Note: The Information Including Construction, Technical Detail Are Subject To Change Without Prior Notice. For Latest Information, Please Contact Us.